# Model: KV400U/KV440

# **KOHLER** POWER SYST

# 200-600 V

Diesel

# YSTEMS NATIONALLY REGISTERED

# **Ratings Range**

		KV400U 60 Hz	KV440 50 Hz
Standby:	kW	370-400	348-352
	kVA	463-500	435-440
Prime:	kW	337-364	316-320
	kVA	421-455	395-400

# **Standard Features**

- · Kohler Co. provides one-source responsibility for the generating system and accessories.
- The generator set and its components are prototype-tested, factory-built, and production-tested.
- A one-year limited warranty covers all systems and components.
- Volvo engine with 24-volt battery charging alternator.
- Leroy Somer single-bearing alternator with insulation • class H.
- Unit-mounted radiator with 50°C (122°F) ambient air capability.
- Skid and vibration isolators. •
- Subbase fuel tank, 470 L (124 gal.). •
- Dry type air filter.
- Main line circuit breaker. •
- Microprocessor controller. •
- Battery, battery rack, and cables.
- Industrial exhaust silencer (loose). •
- Operation and installation literature.

				Standby Rating		Prime Rating	
Alternator	Voltage	Ph	Hz	kW/kVA	Amps	kW/kVA	Amps
	120/208	3	60	387/484	1343	352/440	1221
	127/220	3	60	400/500	1312	364/455	1194
	115/230	3	60	370/463	1162	337/421	1057
	120/240	3	60	387/484	1164	352/440	1059
	220/380	3	60	400/500	760	364/455	691
	254/440	3	60	400/500	656	364/455	597
	277/480	3	60	400/500	601	364/455	547
LSA472VS3	347/600	3	60	400/500	481	364/455	438
	115/200	3	50	352/440	1270	320/400	1155
	110/220	3	50	352/440	1155	320/400	1050
	115/230	3	50	352/440	1105	320/400	1004
	120/240	3	50	352/440	1059	320/400	962
	220/380	3	50	348/435	661	316/395	600
	230/400	3	50	352/440	635	320/400	577
	240/415	3	50	352/440	612	320/400	556

# Generator Set Ratings





With Available Enclosure Accessory

 RATINGS: All three-phase units are rated at 0.8 power factor. See TIB-109 for generator set derate tables.

 Obtain the technical information bulletin (TIB-101) on ratings guidelines for the complete ratings definitions.

 PRP: Prime power is available for an unlimited number of annual operating hours in variable load applications in accordance with ISO-8528/1.

 A 10% overload capability is available for a period of 1 hour within a 12-hour period of operating in accordance with ISO-3046/1.

 ESP: The emergency standby power rating is applicable for supplying emergency power in variable load applications in accordance with ISO-8528/1.

 The generator set manufacturer reserves the right to change the design or specifications without notice and without any obligation or liability whatsoever.

# **Alternator Specifications**

- NEMA-MG21, UTE NF C51.111, VDE 0530, BS 4999, CSA standards compliance for temperature rise and motor starting.
- Sustained short-circuit current greater than 300% of the rated current for up to 10 seconds.
- Self-ventilated and dripproof construction.
- Vacuum-impregnated windings with fungus-resistant epoxy varnish for dependability and long life.
- Superior voltage waveform from a two-thirds pitch stator and skewed rotor.

Specifications	60 Hz	50 Hz
Ratings voltage	480	400
Standby rating @ 27°C, kVA	545	430
Prime rating @ 40°C, kVA	466	400
Efficiency @ full load	93.3%	93.1%
Air flow, m <sup>3</sup> /min. (cfm)	66 (2331)	54 (1907)
Direct axis subtransient reactance (X"d)	18.3%	17.7%

Specifications	Alternator
Manufacturer	Leroy Somer
Туре	4-Pole, Rotating-Field
Exciter type	Shunt
Leads: quantity, type	12, Reconnectable
Voltage regulator	Solid State, R230
Insulation:	NEMA MG1
Material	Class H
Bearing: quantity, type	1, Sealed
Coupling	Direct
Voltage regulation, no-load to full-load	±0.5%

# Application Data

### **Engine Electrical**

60 Hz	50 Hz	
Volvo		
TAD1242GE		
4-Cycle, Turbocharged, Aftercooled		
6 Inline		
12.13	12.13 (740)	
131 x 150 (5.2 x 5.9)		
17.5:1		
540 (1770)	450 (1476)	
1800	1500	
430 (576) 387 (519		
Isochronous		
ISO 5%		
±0.5%		
Dry		
	Vo TAD12 4-C Turbocharged 6 Ir 12.13 131 x 150 17. 540 (1770) 1800 430 (576) Isochr ISO ±0.	

Engine Electrical System	60 Hz	50 Hz	
Battery charging alternator:	24 \	24 Volt	
Ground (negative/positive)	Negative		
Volts (DC)	24		
Starter motor rated voltage (DC)	r motor rated voltage (DC) 24		
Battery, recommended cold cranking amps (CCA):			
Quantity, CCA rating each	Two,	1000	
Battery voltage (DC)	1:	2	

#### Fuel

Fuel System	60 Hz	50 Hz
Max. fuel flow, Lph (gph)	150 (39.6)	130 (34.3)
Fuel prime pump	Manual	
Recommended fuel	#2 Diesel	
Fuel tank capacity, L (gal.)	470 (124)	

# Lubrication

Lubricating System	60 Hz	50 Hz
Туре	Full Pressure	
Oil pan capacity, L (qt.)	31 (32.8)	
Oil pan capacity with filter, L (qt.)	35 (36.8)	

#### Exhaust

Engine

Exhaust System	60 Hz	50 Hz
Exhaust manifold type	Dry	
Exhaust flow at rated kW, m <sup>3</sup> /min. (cfm)	75 (2649)	63 (2225)
Exhaust temperature at rated kW, dry exhaust, °C (°F)	505 (941)	
Maximum allowable back pressure, kPa (in. Hg)	9.7 (2.9)	
Exhaust outlet size at engine hookup, mm (in.)	83 (3.27)	

# **Application Data**

#### Cooling

Radiator System	60 Hz	50 Hz
Ambient temperature, °C (°F)	50 (122)	
Radiator system capacity, including engine, L (gal.)	44 (11.6)	
Heat rejected to cooling water at rated kW, dry exhaust, kW (Btu/min.)	ated 139 (7904) 123 (6	
Water pump type	Centr	ifugal
Fan, kWm (HP)	19 (25.5)	11 (14.8)
Max. restriction of cooling air, intake and discharge side of radiator, kPa (in. $H_2O$ )	0.5 (1.9)	0.4 (1.7)

## **Operation Requirements**

Air Requirements	60 Hz	50 Hz
Radiator-cooled cooling air, m <sup>3</sup> /min. (scfm) *	618 (21827)	510 (18012)
Combustion air, m <sup>3</sup> /min. (cfm)	30 (1060)	25 (882)
* A: destine to a local star 3 (0.075 lbss (03)		

\* Air density = 1.20 kg/m<sup>3</sup> (0.075 lbm/ft<sup>3</sup>)

Fuel Consumption	60 Hz	50 Hz
Diesel, Lph (gph) at % load	Standby Rating	
110% (standby rating)	106 (28.0)	89.6 (23.7)
Diesel, Lph (gph) at % load		Rating
100% (of the prime rating)	92.7 (24.5)	81.5 (21.5)
75% (of the prime rating)	67.8 (17.9)	59.5 (15.7)
50% (of the prime rating)	45.5 (12.0)	40.5 (10.7)

# Controllers



#### Decision-Maker<sup>™</sup> 4000

Standard Features

- Large LCD display panel
- Unique control wheel for system access
- User buttons for start, stop, menu, and escape
- Emergency stop button
- On/off key switch
- Panel-mounted battery fuse
- Panel-mounted USB ports for PC access and software upgrades
- Password protected access to control parameters
- Upgradeable software for future enhancements

#### LCD Panel Features

- 600 x 800 resolution
- Multiple lines of text or graphic display
- Icons for quick identification of system status
- Five languages: English, French, German, Portuguese, and Spanish

Communication Features

- Engine communication via CANbus
- Modbus communication via RS-485 or Ethernet
- PC and flash drive connections via USB

#### Functions

- · View and adjust system operation parameters
- View system faults

#### Viewable/Selectable Parameters (may require optional module)

- Voltage: phase-to-neutral, total voltage
- Current
- Frequency
- Power (active/reactive/apparent)
- Power factor
- Engine speed
- Oil pressure
- Coolant temperature
- Battery voltage
- Fuel level (%)
- Time delays

Viewable Faults (over 60 individual faults are monitored) including:

- Alternator protection
- Circuit breaker and ground fault protection
- Communication and engine ECM monitoring
- Cooling air monitoring
- Electrical charging system
- Engine cooling system
- Engine lube system
- Fuel system
- Generator set status

Kohler Power Systems, EMEA Headquarters ZI Senia 122 12, rue des Hauts Flouviers 94517 Thiais Cedex, France Phone (33) 1 41 735500, Fax (33) 1 41 735501

Kohler Power Systems Asia Pacific Headquarters 7 Jurong Pier Road Singapore 619159 Phone (65) 6264-6422, Fax (65) 6264-6455

### Available Accessories

#### **Enclosed Unit**

- Sound Enclosure M228, 60 Hz, 73 dB(A) @ 7 m (23 ft.), Standby (with enclosed critical silencer)
- Sound Enclosure M228, 50 Hz, 70 dB(A) @ 7 m (23 ft.), Standby (with enclosed critical silencer)

#### **Open Unit**

- Exhaust Silencer, Critical 40 dB(A) Reduction
- Exhaust Silencer, Residential 29 dB(A) Reduction
- Extension, 40 cm (16 in.)
- G Flexible Exhaust Connector
- Protection Mesh for Exhaust Parts

#### **Cooling System**

- Block Heater [recommended for ambient temperatures below 0°C (32°F)]
- Radiator Core Guard

#### Controller

- Alternator Protection
- Audible Alarm Module
- Five Expandable Modules with Four Inputs/Six Outputs Each
- Network Modules (RTC and GSM modems and ethernet router)
- NFPA-110 Module
- Remote Annunciator
- Voltage/Speed Adjustment Module
- WinTelys Software

#### Fuel System

- Subbase Fuel Tank with Secondary Containment Basin
- Subbase Fuel Tank Leak Alarm
- U Water Separator Fuel Filter


#### **Electrical System**

- Battery Charger, Equalize/Float Type
- Battery Isolator Switch

#### Engine and Alternator

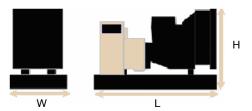
- Air Cleaner, Heavy Duty (with air restriction indicator)
- Electronic Isochronous Governor
- Lube Oil Drain Pump

#### Miscellaneous Accessories



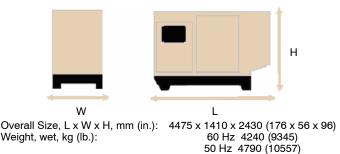
#### **Dimensions and Weights**

#### **Open Model**



Overall Size, L x W x H, mm (in.): 3160 x 1340 x 1805 (124 x 53 x 71) Weight, wet, kg (lb.): 60 Hz 3110 (6854) 50 Hz 3718 (8194)

#### With Available Enclosure Accessory



NOTE: This drawing is provided for reference only and should not be used for planning installation. Contact your local distributor for more detailed information.

#### DISTRIBUTED BY:

© 2006 by Kohler Co. All rights reserved. G5-539 (KV400U/KV440) 12/06a