Model: 125REOZJB

KOHLER POWER SYSTEMS

190-600 V

4 Cycle Diesel

9001 KOHLER POWER SYSTEMS NATIONALLY REGISTERED

Ratings Range

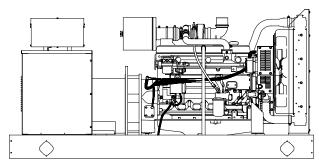
		60 HZ	50 HZ
Standby:	kW	95-130	84-108
-	kVA	95-163	84-135
Prime:	kW	86-115	77-100
	kVA	86-144	77-125

Generator Set Ratings

				130°C	Rise	105°C	Rise
				Standby	Rating	Prime F	Rating
Alternator	Voltage	Ph	Hz	kW/kVA	Amps	kW/kVA	Amps
	120/208	3	60	125/156	434	110/138	382
	127/220	З	60	125/156	410	110/138	361
	120/240	З	60	125/156	376	110/138	331
	120/240	1	60	95/95	396	86/86	358
	139/240	З	60	125/156	376	110/138	331
	220/380	З	60	125/156	237	110/138	209
	277/480	З	60	125/156	188	110/138	165
4S11W/	347/600	З	60	125/156	150	110/138	132
4S11	110/190	3	50	104/130	395	96/120	365
	115/200	3	50	104/130	375	96/120	346
	120/208	З	50	104/130	361	96/120	333
	110/220	З	50	104/130	341	96/120	315
	110/220	1	50	84/84	382	77/77	350
	220/380	З	50	104/130	198	96/120	182
	230/400	З	50	104/130	188	96/120	173
	240/416	З	50	104/130	180	96/120	167
	120/208	3	60	125/156	434	115/144	399
	127/220	3	60	125/156	410	115/144	377
	120/240	З	60	125/156	376	115/144	346
	120/240	1	60	100/100	417	90/90	375
	139/240	З	60	130/163	391	115/144	346
	220/380	З	60	125/156	237	115/144	218
	277/480	3	60	130/163	195	115/144	173
4S13W/	347/600	З	60	130/163	156	115/144	138
4S13	110/190	3	50	108/135	410	100/125	380
	115/200	З	50	108/135	390	100/125	361
	120/208	З	50	108/135	375	100/125	347
	110/220	3	50	108/135	354	100/125	328
	110/220	1	50	90/90	409	80/80	364
	220/380	3	50	108/135	205	100/125	190
	230/400	3	50	108/135	195	100/125	180
	240/416	3	50	108/135	187	100/125	173

Standard Features

- Kohler Co. provides one-source responsibility for the generating system and accessories.
- The generator set and its components are prototype-tested, factory-built, and production-tested.
- The 60 Hz generator set offers a UL 2200 listing.
- The generator set accepts rated load in one step.
- The 60 Hz generator set engine is certified by the Environmental Protection Agency (EPA) to conform to Tier 1 nonroad emissions regulations.
- A one-year limited warranty covers all systems and components. Two-, five-, and ten-year extended warranties are also available.
- Alternator features:
 - Kohler's Fast-Response[™] III wound field (WF) design alternator provides excellent voltage response and short-circuit capability using an auxiliary power brushless exciter.
 - Kohler's unique Fast-Response [™] II excitation system delivers excellent voltage response and short circuit capability using a permanent magnet (PM)-excited alternator.
 - The brushless, rotating-field alternator has broadrange reconnectability.
- Other features:
 - Controllers are available for all applications. See controller features inside.
 - The low coolant level shutdown prevents overheating (standard on radiator models only).
 - Integral vibration isolation eliminates the need for under-unit vibration spring isolators.



RATINGS: All three-phase units are rated at 0.8 power factor. All single-phase units are rated at 1.0 power factor. *Standby Ratings:* Standby ratings apply to installations served by a reliable utility source. The standby rating is applicable to varying loads for the duration of a power outage. There is no overload capability for this rating. Ratings are in accordance with ISO-3046/1, BS 5514, AS 2789, and DIN 6271. *Prime Power Ratings:* Prime power ratings apply to installations where utility power is unavailable or unreliable. At varying load, the number of generator set operating hours is unlimited. A 10% overload capacity is available for one hour in twelve. Ratings are in accordance with ISO-3046/1, BS 5514, AS 2789, and DIN 6271. *For imited running time and base load ratings, consult the factory.* Obtain the technical information bulletin (TIB-101) on ratings guidelines for the complete ratings definitions. The generator set manufacturer reserves the right to change the design or specifications without notice and without any obligation or liability whoever. GENERAL GUIDELINES FOR DERATION: *Altitude:* Derate 1.3% per 100 m (328 ft.) elevation above 1500 m (5000 ft.). *Temperature:* Derate 1.0% per 10°C (18°F) temperature above 25°C (77°F).

Alternator Specifications

Specifications	Alternator
Manufacturer	Kohler
Туре	4-Pole, Rotating-Field
Exciter type	
Wound field (WF)	Wound Exciter Field with Separate Excitation Power Winding
Permanent magnet (PM)	Brushless, Permanent- Magnet
Leads: quantity, type	12, Reconnectable
Voltage regulator	Solid State, Volts/Hz
Insulation:	NEMA MG1
Material	Class H
Temperature rise	
	130°C, Standby
Bearing: quantity, type	1, Sealed
Coupling	Flexible Disc
Amortisseur windings	Full
Voltage regulation, no-load to full-load	
Wound field (WF) alternator	±0.25% Average
Permanent magnet (PM) alternator 550 controller (with 0.5% drift	±2% Average
due to temperature variation)	3-Phase Sensing, ±0.25%
Unbalanced load capability	100% of Rated Standby Current
One-step load acceptance	100% of Rating
Peak motor starting kVA:	(35% dip for voltages below)
480 V, 380 V 4S11W/4S11 (12 lead) 480 V, 380 V 4S13W/4S13 (12 lead) .	460 (60 Hz), 350 (50 Hz)

Engine

- NEMA MG1, IEEE, and ANSI standards compliance for temperature rise and motor starting.
- Sustained short-circuit current of up to 300% of the rated current for up to 10 seconds.
- Sustained short-circuit current enabling downstream circuit breakers to trip without collapsing the alternator field.
- Self-ventilated and dripproof construction.
- Vacuum-impregnated windings with fungus-resistant • epoxy varnish for dependability and long life.
- · Superior voltage waveform from a two-thirds pitch stator and skewed rotor.
- Fast-Response[™] III wound field (WF) brushless alternator with auxiliary power brushless exciter for excellent load response.
- Fast-Response[™] II brushless alternator with brushless exciter for excellent load response.

7.5 (2.2)

98 (3.86)

12 Volt/24 Volt Negative 12/24

55/45 12/24 12 Volt/24 Volt One, 800/Two, 570 12

50 Hz

18.4 (650)

581 (1077)

50 Hz

Application Data

Exhaust

Engine Specifications	60 Hz	50 Hz	Exhaust System	60 Hz	
Manufacturer	John	Deere	Exhaust manifold type	C	Dry
Engine model	6068TF250	6068TF220	Exhaust flow at rated kW, m ³ /min. (cfm)	26.1 (920)	1
Engine type	4-Cycle, Tu	ırbocharged	Exhaust temperature at rated kW, dry		
Cylinder arrangement	6 Ir	nline	exhaust, °C (°F)	601 (1114)	5
Displacement, L (cu. in.)	6.79	(414)	Maximum allowable back pressure,		
Bore and stroke, mm (in.)	106 x 127 (4.19 x 5.00)	kPa (in. Hg)	7.5	(2.2
Compression ratio		.0:1	Exhaust outlet size at engine hookup,		
Piston speed, m/min. (ft./min.)	457 (1500)	381 (1250)	mm (in.)	98 (3.86
Main bearings: quantity, type	7, Replace	able Insert	Engine Electrical		
Rated rpm	1800	1500	v		
Max. power at rated rpm, kWm (BHP)	142 (190)	121 (162)	Engine Electrical System (12/24 Volt*)	60 Hz	
Cylinder head material	· · ·	t Iron	Battery charging alternator:	12 Volt	
Crankshaft material		d Steel	Ground (negative/positive)	Neg	
	Folge	u Sleel	Volts (DC)		2/24
Valve material:			Ampere rating	55	5/45
Intake		Silicon Steel	Starter motor rated voltage (DC)	12	2/24
Exhaust	Stainle	ss Steel	Battery, recommended cold cranking		
Governor: type, make/model	Mech	anical,	amps (CCA):	12 Volt	t/24
	Stanady	yne/DB4	Quantity, CCA rating each	One, 800)/Tw
Frequency regulation, no-load to full-load	3-	5%	Battery voltage (DC)		12
Frequency regulation, steady state		ch. governor) t. isoch. gov.)	*12-volt or 24-volt engine electrical system		
Frequency		ked	с ,		
Air cleaner type, all models	D	ry			
		-			

Application Data

Fuel

Fuel System	60 Hz	50 Hz
Fuel supply line, min. ID, mm (in.)	11.0	(0.44)
Fuel return line, min. ID, mm (in.)	6.0 (0.25)
Max. lift, engine-driven fuel pump, m (ft.)	0.9	(3.0)
Max. fuel flow, Lph (gph)	113 (29.9)	109 (28.9)
Fuel prime pump	Mai	nual
Fuel filter		, 8 Microns ciency with er Separator
Recommended fuel	#2 D	iesel

Lubrication

Lubricating System	60 Hz	50 Hz
Туре	Full Pre	essure
Oil pan capacity, L (qt.)	19.0 (20.1)
Oil pan capacity with filter, L (qt.)	19.9 (21.0)
Oil filter: quantity, type	1, Car	tridge
Oil cooler	Water-0	Cooled

Cooling

oconing		
Radiator System	60 Hz	50 Hz
Ambient temperature, °C (°F)*	50 (122)
Engine jacket water capacity, L (gal.)	11.3	(3.0)
Radiator system capacity, including engine, L (gal.)	23	(6.1)
Engine jacket water flow, Lpm (gpm)	186 (49)	159 (42)
Heat rejected to cooling water at rated kW, dry exhaust, kW (Btu/min.)	76.3 (4342)	67.0 (3810)
Water pump type Cent		rifugal
Fan diameter, including blades, mm (in.)	600	(24)
Fan, kWm (HP)	4.2 (5.6)	2.6 (3.5)
Max. restriction of cooling air, intake and discharge side of radiator, kPa (in. $\rm H_2O)$		

 * Enclosure with enclosed silencer reduces ambient temperature capability by 5°C (9°F).

,		
Remote Radiator System*	60 Hz	50 Hz
Exhaust manifold type	Dr	у
Connection sizes: Water inlet, ID hose, mm (in.) Water outlet, ID hose, mm (in.)	51 (2 64 (2	,
Static head allowable above engine, kPa (ft. H ₂ O)	63 (21)

[†] Contact your local distributor for cooling system options and specifications based on your specific application.

Operation Requirements

Air Requirements	60 Hz	50 Hz
Radiator-cooled cooling air, m ³ /min. (scfm)‡	178 (6300)	133 (4700)
Cooling air required for generator set when equipped with city water cooling or remote radiator, based on 14°C (25°F)		
rise, m³/min. (scfm)‡	142 (5000)	122 (4300)
Combustion air, m ³ /min. (cfm)	9.2 (326)	6.9 (244)
Heat rejected to ambient air:	00.7 (1000)	00 7 (1050)
Engine, kW (Btu/min.) Alternator, kW (Btu/min.)	28.7 (1630) 9.3 (530)	23.7 (1350) 9.1 (520)

‡ Air density = 1.20 kg/m³ (0.075 lbm/ft³)

Fuel Consumption	60	Hz	50	Hz
Diesel, Lph (gph) at % load	Standby Rating			3
100%	35.6	(9.4)	29.1	(7.7)
75%	27.3	(7.2)	22.0	(5.8)
50%	18.5	(4.9)	15.1	(4.0)
25%	10.6	(2.8)	8.7	(2.3)
Diesel, Lph (gph) at % load	Prime Rating			
100%	31.8	(8.4)	26.9	(7.1)
75%	24.6	(6.5)	20.4	(5.4)
50%	16.7	(4.4)	14.4	(3.8)
25%	9.8	(2.6)	8.3	(2.2)

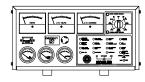
Controllers

Decision-Maker [™] 550 Controller

Audiovisual annunciation with NFPA 110 Level 1 capability. Programmable microprocessor logic and digital display features. Alternator safeguard circuit protection.

12- or 24-volt engine electrical system capability.

Remote start, remote annunciation, and remote communication options. Refer to G6-46 for additional controller features and accessories.



Decision-Maker™ 3+, 16-Light Controller

Audiovisual annunciation with NFPA 110 Level 1 capability. Microprocessor logic, AC meters, and engine gauge features. 12- or 24-volt engine electrical system capability. Remote start, prime power, and remote annunciation options. Refer to G6-30 for additional controller features and accessories.

-	•		٢
	96) • •	`` @`'@'
L		-	

Decision-Maker[™] 1 Controller

Single-light annunciation and basic controls with NFPA capability. Relay logic, AC meters, and engine gauge features. 12-volt engine electrical system capability only. Remote or automatic start options.

Refer to G6-29 for additional controller features and accessories.

Kohler Power Systems Asia Pacific Headquarters 7 Jurong Pier Road Singapore 619159 Phone (65)264-6422, Fax (65)264-6455

Standard Features and Accessories

Additional Standard Features

- Alternator Protection (standard with 550 controller)
- Battery Rack and Cables
- Integral Vibration Isolation
- Oil Drain Extension
- Operation and Installation Literature

Accessories

Enclosed Unit

- Sound Enclosure (with enclosed critical silencer)
- U Weather Enclosure (with enclosed critical silencer)
- Weather Housing (with roof-mounted critical silencer)

Open Unit

- Exhaust Silencer, Critical (kit: PA-354809)
- Exhaust Silencer, Hospital (kit: PA-365349)
- Flexible Exhaust Connector, Stainless Steel

Cooling System

- Block Heater
- City Water Cooling
- Radiator Duct Flange
- Remote Radiator Cooling

Fuel System

- Auxiliary Fuel Pump
- Flexible Fuel Lines
- Fuel Pressure Gauge
- Subbase Fuel Tanks
- Subbase Fuel Tank with Day Tank

Electrical System

- Battery
- Battery Charger, Equalize/Float Type
- Battery Heater

Engine and Alternator

- Alternator, Wound Field (WF)
- Alternator, Permanent Magnet (PM)
- Air Cleaner, Heavy Duty
- Air Cleaner Restriction Indicator
- Alternator Strip Heater
- Bus Bar Kits
- CSA Certification
- Current Transformer Kit
- Electronic Isochronous Governor (±0.25% freq. reg. steady state)
- EPA Certified Engine for Tier 2
- Line Circuit Breaker (NEMA type 1 enclosure)
- Line Circuit Breaker with Shunt Trip (NEMA type 1 enclosure)
- Rated Power Factor Testing
- Rodent Guards
- Safeguard Breaker (not available with 550 controller)
- Skid End Caps
- Voltage Regulation, 1%
- Voltage Regulator Sensing, 3-Phase

Paralleling System

- Reactive Droop Compensator
- Voltage Adjust Control
- Voltage Regulator Relocation Kit

Maintenance

- General Maintenance Literature Kit
- Maintenance Kit (includes standard air, oil, and fuel filters)
- NFPA 110 Literature
- Overhaul Literature Kit
- Production Literature Kit

Controller (550 and 16-Light Controllers)

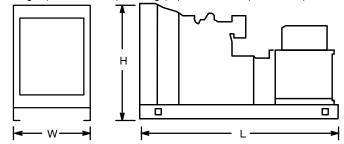
- Common Failure Relay Kit
- Communication Products and PC Software (550 controller only)
- Customer Connection Kit
- Dry Contact Kit (isolated alarm)
- Engine Prealarm Sender Kit
- Prime Power Switch (550 controller only)
- Remote Annunciator Panel
- Remote Audiovisual Alarm Panel
- Remote Emergency Stop Kit
- Remote Mounting Cable
- Run Relay Kit

Miscellaneous Accessories

□ _____ □ _____ □ _____

Dimensions and Weights

Overall Size, L x W x H, mm (in.): Wide Skid: 2600 x 1040 x 1274 (102.36 x 40.94 x 50.15) Narrow Skid: 2600 x 864 x 1274 (102.36 x 34.02 x 50.15) Weight (radiator model), wet, kg (lb.): 1320-1340 (2900-2950)



NOTE: This drawing is provided for reference only and should not be used for planning installation. Contact your local distributor for more detailed information.

DISTRIBUTED BY:

G5-209 (125REOZJB) 6/04e